





VIRTUAL STAR CONFERENCE

23-24 March 2021

Disclaimer



IFRS-16

One year after the first adoption of IFRS 16, the transitional phase during which Unieuro's financial reporting was based on adjusted data and in continuity with the previous accounting standard IAS 17 and the interpretations thereof has ended.

Therefore, in line with practices that were gradually established among retailers listed on international markets, from 1st March 2020 the Company has been commenting only on the economic figures after the application of the above accounting standard, focusing on Adjusted EBIT and Adjusted Net Profit.

On the other hand, net debt and cash flow do not include the notional component linked to the application of IFRS 16.

Safe Harbour Statement

This documentation has been prepared by Unieuro S.p.A. for information purposes only and for use in presentations of Unieuro's results and strategies.

This presentation is being furnished to you solely for your information and may not be reproduced or redistributed to any other person or legal entity.

This presentation might contain certain forward looking statements that reflect the Company's management's current views with respect to future events and financial and operational performance of the Company and its subsidiaries.

Statements contained in this presentation, particularly regarding any possible or assumed future performance of Unieuro S.p.A., are or may be forward-looking statements based on Unieuro S.p.A.'s current expectations and projections about future events, and in this respect may involve some risks and uncertainties. Because these forward-looking statements are subject to risks and uncertainties, actual future results or performance may differ materially from those expressed in or implied by these statements due to any number of different factors, many of which are beyond the ability of Unieuro S.p.A. to control or estimate.

You are cautioned not to place undue reliance on the forward-looking statements contained herein, which are made only as of the date of this presentation. Unieuro S.p.A. does not undertake any obligation to publicly release any updates or revisions to any forward-looking statements to reflect events or circumstances after the date of this presentation.

Any reference to past performance or trends or activities of Unieuro S.p.A. shall not be taken as a representation or indication that such performance, trends or activities will continue in the future.

This presentation has to be accompanied by a verbal explanation. A simple reading of this presentation without the appropriate verbal explanation could give rise to a partial or incorrect understanding.

This presentation is of purely informational and does not constitute an offer to sell or the solicitation of an offer to buy Unieuro's securities, nor shall the document form the basis of or be relied on in connection with any contract or investment decision relating thereto, or constitute a recommendation regarding the securities of Unieuro.

Unieuro's securities referred to in this document have not been and will not be registered under the U.S. Securities Act of 1933 and may not be offered or sold in the United States absent registration or an applicable exemption from registration requirements.

Due to rounding, numbers presented throughout this presentation may not add up precisely to the totals provided and percentages may not precisely reflect the absolute figures.



Agenda



FY 2020/21 Preliminary Sales

- 9M 2020/21 Financials
- Going Forward
- Company Overview

An Unexpectedly Complex and Volatile Fiscal Year



Epidemic outbreak in Italy Phase 1: Total lock (not condition)

Phase 1:
Total lockdown
(not concerning CE sector)
(9 March)

Phase 2: Gruadual reopening & social distancing (4 May) Wave 2 of pandemic (October)

New lockdowns: Italy divided into red, orange and yellow areas (6 November)

Q1 2020/21

Q2 2020/21

Q3 2020/21

Q4 2020/21

- Sales -13.4% (March and April -30% y/y, May +20%)
- Lockdown effect on physical channels, partially offset by **booming e-commerce** (+142.8%)
- Limited impact of the emergency on profitability thanks to management timely actions
- Corporate soundness intact

- Sales +15.2%: exceptional performance across all channels and product categories
- Gradual recovery in store traffic coupled with high conversion rate
- Strong growth in profitability and cash flow, also thanks to the non-replicable benefits of undertaken actions
- Sales +15.8%
- Success for "Change Black Friday" campaign sustaining November sales
- Limited impact on Retail channel from restrictive measures imposing the closure on public holidays and pre-holidays of ca. 50% of DOS up to 15 January
- Sales +16.0% despite continous temporal extension of Covid-related restrictions
- Favourable consumer trends registered in Q3 still in place















ILINE 1



PEOPLE PROTECTION MEASURES

PROTECTION MEASURES

LONG-TERM POSITIVE OUTCOME (i.e. digital flyer, variable rents)

9 BALANCE SHEET PROTECTION MEASURES

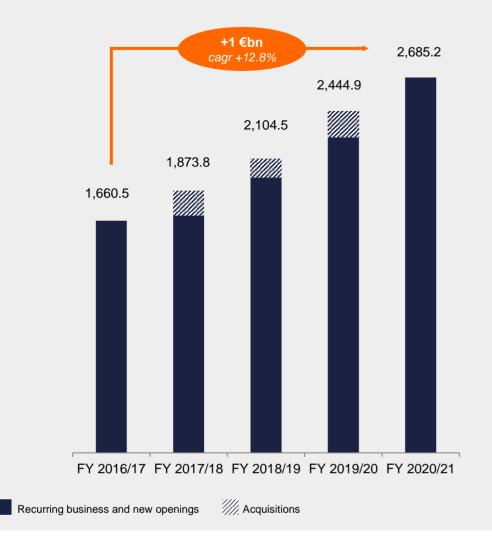
STRUCTURAL BENEFITS EMERGED (i.e. lower sustainable inventory level)



Sales at New Record High...



+1 €bn in only four years since the IPO



• FY 2020/21 sales growing by 9,8%:

- Organic growth adding 240 €m in 1 year
- +62% in 4 years, equal to a 12.8% cagr

Like-for-like sales growth: +8.7%

- +10.3% excluding from the scope the stores adjacent to newly opened stores, and therefore not included in the likefor-like computation
- Strong underlying consumer trends supporting IT (smart working, e-learning), electric mobility and entertainment products (home comfort)
- Online +76.8%, favoured by consumer trends during the emergency

No significant perimeter change

4Q +16%, in line with previous quarters

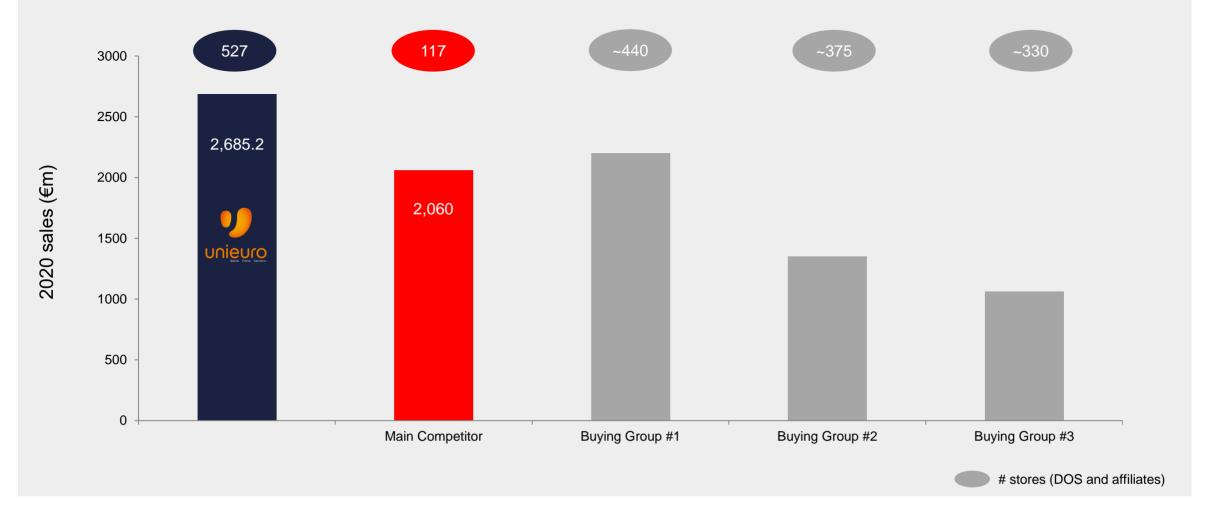
- Good sales performance in December
- Consumption trends similar to previous quarters too, also in light of restrictions still in place



...Strengthening an Undisputable Sector Leadership



Gap between Unieuro and its main competitor from 8 to 600 €m in 2 years Leadership achieved also in the <u>consumer segment</u> (no B2B, no affiliates)



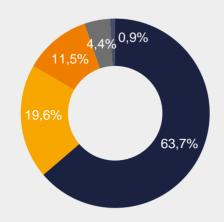


Sales Boosted by Online and Grey Goods



Sales per channel - FY 2020/21

Retail	1,711.6 €m	+0.2%
Online	525.2 €m	+76.8%
Indirect	307.5 €m	+16.9%
B2B	116.9 €m	-14.4%
Travel	24.1 €m	-39.3%



- <u>Retail</u> flat despite restrictions in Q1, Q3 and Q4. Positive contribution from the internalisation of Unieuro by Iper shop-in-shops, previously affiliated
- Online experiencing an extraordinary growth, supported by:
 - changes in consumer behaviour
 - Unieuro strong online presence (Unieuro.it and Monclick)
- Indirect channel growing steadily despite Unieuro by Iper shop-in-shops shift to Retail Channel (-29.2 m), mainly thanks to
 - small dimension and local focus helping during lockdown
 - partnership with Partenope Group to strenghten Unieuro's presence in Naples
- B2B confirming itself as an opportunistic and volatile business segment
- <u>Travel</u> strongly hit by Covid-19 effect on airports. Smaller effect on Turin Porta Nuova (railway station) and Milan San Babila (underground station) stores

Sales per category⁽¹⁾ - FY 2020/21

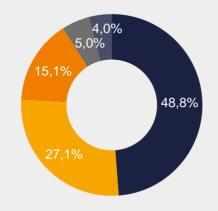
Grey	1,309.6 €m	+12.9%
Cicy	1,000.0 Cm	1 12.5 /0

White 728.8 €m +6.6%

Brown 404.4 €m +5.2%

Other products. 134.1 €m +17.7%

Services 108.4 €m +5.9%



- Grey pushed by consumer trends emerging from pandemic:
 - communication, e-work and e-learning
 - Q4 (+16.6%) sustained by smartphones and notebooks
- White increasing slower because of Covid-19 restrictions hitting physical stores:
 - MDA (especially washing machines) and SDA (home cleaning and food preparation) as the main contributors to growth
- Brown running fast in Q3 (+18.2%) and Q4 (+13.9%), thus compensating the negative effect from sport events cancellation in H1
- Other products strong increase, pushed by e-mobility and home entertainment trends,
- Services turning positive yoy thanks to +13.5% in Q3 and +12.2% in Q4



Agenda



FY 2020/21 Preliminary Sales

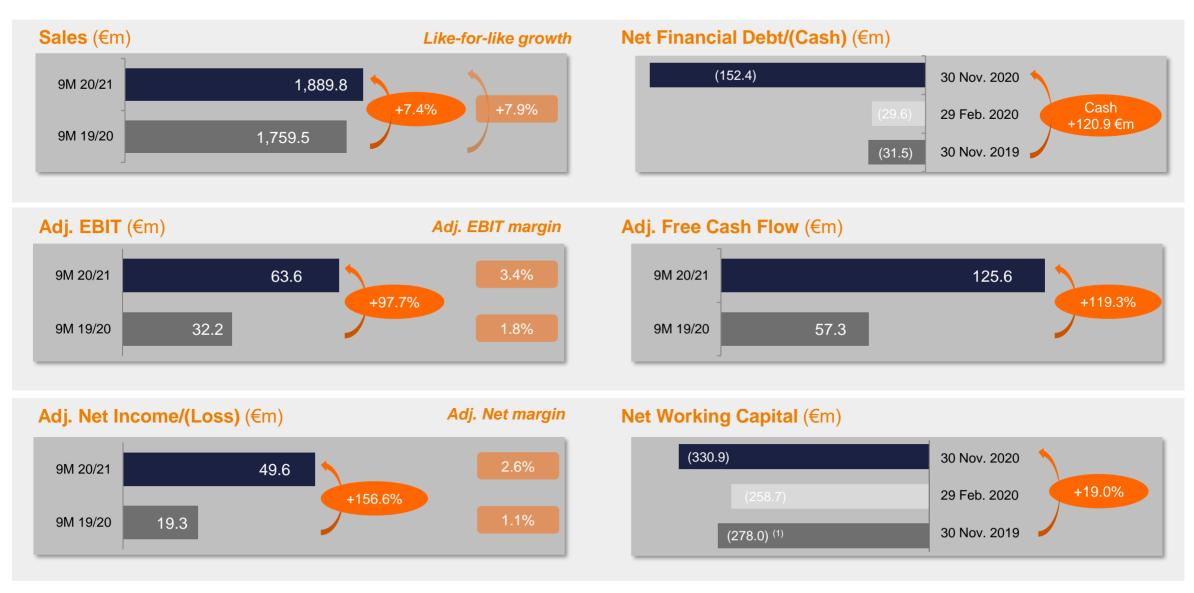
• 9M 2020/21 Financials

Going Forward

Company Overview

9M 2020/21 Key Financials

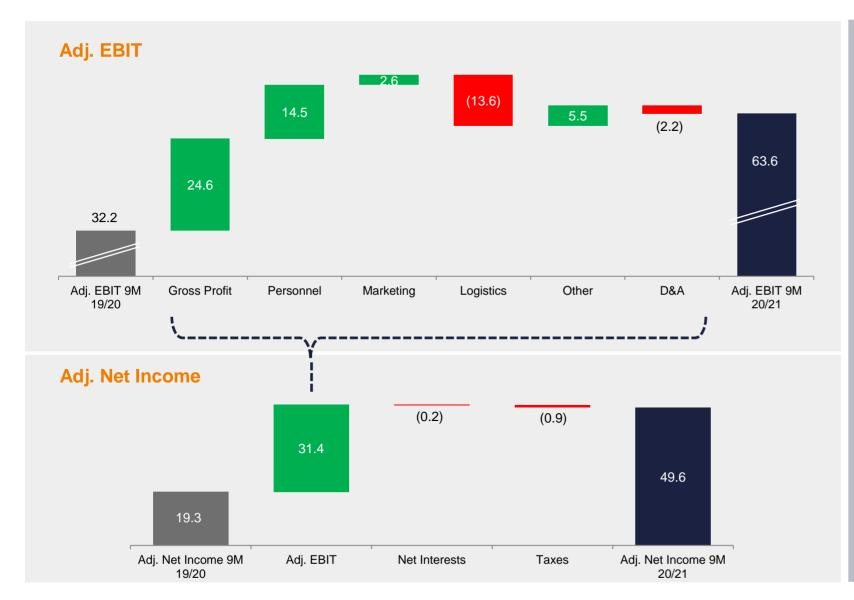






Profitability





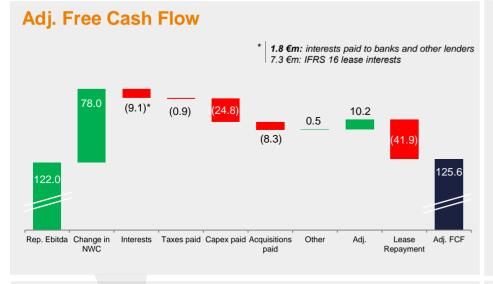
- Covid-19 impact overcompensated by volume increase and non-replicable benefits of undertaken actions
- Gross Margin at 21.7%, sharply recovering despite worsened channel and category mix. Q3 +0.7 p.p.
- Effective cost control measures, boosting profitability:
 - Personnel costs decreasing: savings in H1

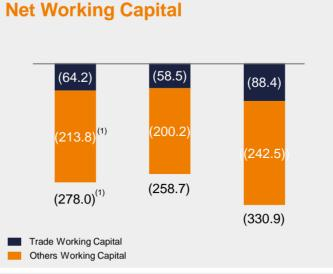
 (i.e. social safety nets, organizational efficiencies), internalization of shop-in-shops in Q3. Incidence on sales down from 7.8% to 6.5%
 - Marketing costs down from 2.3% to 2.0% of sales, benefitting from the temporary shift from paper to digital fliers. Higher digital marketing spending in Q3
 - Significant increase in Logistics costs (from 2.8% to 3.3%) due to booming home deliveries, both from Piacenza central hub and direct stores
 - Other costs savings (incidence from 3.5% to 3.0%) reflecting extraordinary cut in renting costs (9.8 €m) as well as lower maintenance and utility costs. Digital payment fees up
- D&A incidence down from 3.8% to 3.6% of sales, despite devaluation of physical assets in view of the relocation of Forlì HQ

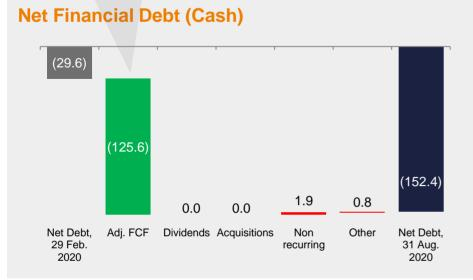


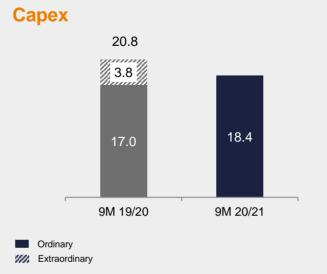
Financial Overview











- Outstanding Adj Free Cash Flow of 125.6 €, more than doubled compared to 9M 19/20 (57.3 €m)...
- …leading to a 152.4 €m Net cash position at 30 Nov. 2020 vs. 29.6 on 29 Feb. 2020 and 31.5 on 30 Nov. 2019
- Main drivers:
 - Strong operating profitability
 - Financial effect of non-replicable benefits (i.e. social safety nets activated in Q1, extraordinary cut in renting costs)
 - Exceptional Net Working Capital expansion, also led by stock level optimization (-93.1 €m vs. 30 Nov. 2019) connected to:
 - Inventory management structural benefits
 - Manageable product shortage on some product categories
- Total capex decreasing, despite :
 - restart of store network upgrade
 - new ERP project in progress



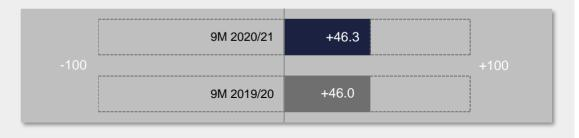
9M 2020/21 Key Operational Data




Unieuro's Retail Network

	30 Nov. 2020	Openings	Closures	29 Feb. 2020	o/w Click & Collect
DOS:	273	+25	-1	249	261
- Malls and free standing stores	236	+3		233	
- Shop-in-shops	26	+22		4	
- Travel stores	11		-1	12	
Affiliated stores:	250	+16	-27	261	116
- Traditional	250	+16	-9	243	
- Shop-in-shops	0		18	18	
TOTAL STORES:	523	+41	-28	510	377

Net Promoter Score (direct channel only)

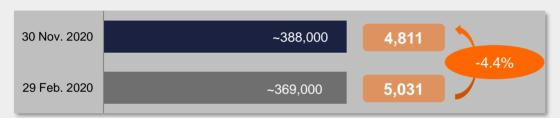


Active Loyalty Cards(1) (thousands)




Total Retail Area (sqm, DOS only)





Workforce (FTEs)





Agenda



- FY 2020/21 Preliminary Sales
- 9M 2020/21 Financials
- Going Forward
- Company Overview

Looking Beyond the Covid Emergency





Accelerating the omnichannel strategy

A strong digital platform serving and being served by stores as the surest way to grant consumers the best post-Covid customer experience

Quickly reacting to changes

Velocity demonstrated while facing the epidemic as an asset of the Company in a rapidly evolving scenario

Leveraging on Unieuro brand and marketing skills

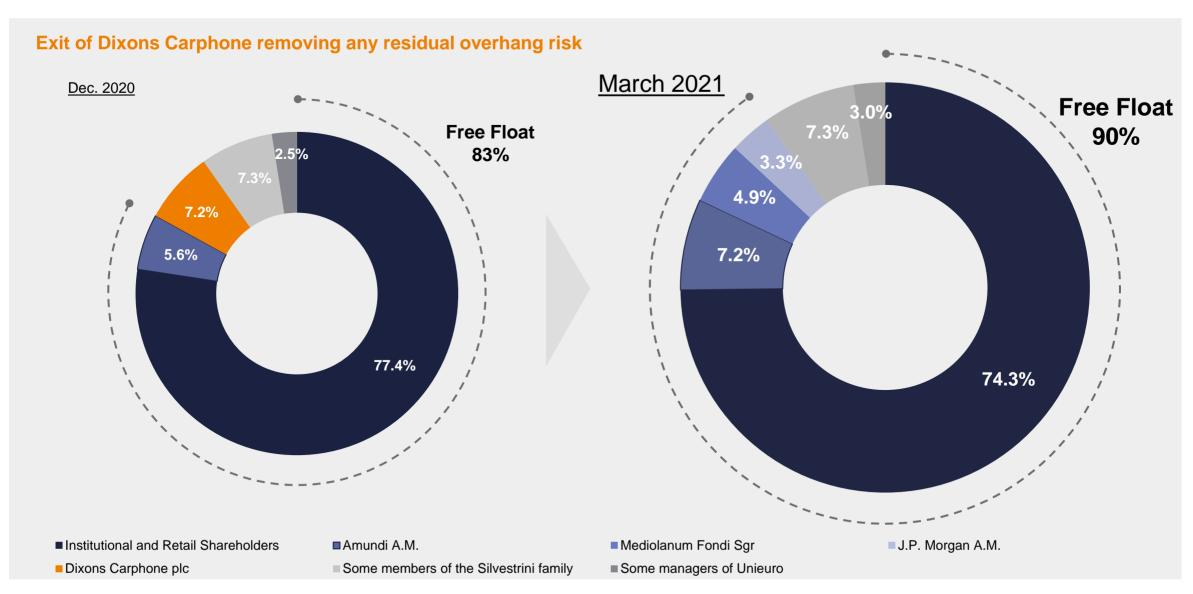
Active engagement of all consumer categories – including heavy digital – to fully exploit the omnichannel platform

Focusing on capital allocation

Ready to restart shareholders' remuneration, in accordance with future plans and capital needs

Further Expansion of Free Float







Agenda



- FY 2020/21 Preliminary Sales
- 9M 2020/21 Financials
- Going Forward
- Company Overview

Unieuro at a glance



Established by the end of 1930s, Unieuro is **the Italian leader in the retail market of consumer electronics and household appliances**, with FY 2020/21 sales of 2.7 €bn

Broad product range across multiple categories

Grey goods (48.8%)

- phones, tablets, accessories for phones, cameras and all wearable technology products
- Information Technology

White goods (27.1%)

- MDA, e.g. washing machines, dryers, refrigerators or freezers, and stoves
- SDA, e.g. vacuum cleaners, kettles, coffee machines
- Home comfort, e.g. air conditioning

Brown goods (15.1%)


TV, media storage, car accessories

Other Products (5.0%)

- Entertainment, e.g. consoles, videogames, music, movies
- Non electronic products, e.g. bicycles, drones, hover boards

Services (4.0%)

- Delivery and installation
- Extended warranties
- Brokerage for financial services
- Commissions from subscription to telecom contracts





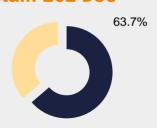
Integrated omnichannel presence across offline and online



Contribution to FY 2020/21 total sales

Summary Overview

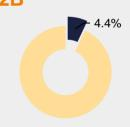
Retail: 262 pos



Travel Retail: 11 Dos 0.9%















Indirect: 254 stores



- Focus on malls and city centre locations with store average size of c.1,500 sqm
- Wide range of store formats
- Modern, engaging store lavout designed to maximise product visibility

<1,000 sqm

- notice break clause permitting rapid response to local market trends
- Favourable lease terms with short



Focus on "grey" and "brown" goods

Stores located in main Italian

- Exposure to favourable travel dynamics
- Reduced space (c. 100 sqm) allowing proximity to products
- On-the-go impulse purchases
- Enhancing brand visibility

- Digital platform launched in
 - new website optimised for mobile navigation with additional functionality (e.g. mirroring, smart assistant. instant search)
 - new native mobile App
- "Click & Collect" driving traffic to stores: 410 pick up points, 80% of total stores
- Integration of online and offline channels
- Pure player Monclick acquired in 2017

- Affiliated stores in smaller and more remote catchment areas
- Unieuro brand / store format
- Exclusive supply
- Limited central costs, no capex and positive impact on profitability
 - Unieurocity

- Opportunistic business
- Includes agreements with companies producing vouchers to be used at Unieuro stores
- Direct bulk supply to:
 - Corporate customers
 - Electronics traders
 - Foreign customers
- Unieuro as a first mover in the **B2B2C** adjacent market segment, thanks to Monclick acquisition





>2.000 sam

A Winning Business Model...



One, centralised HQ

 All corporate functions centralised and managed by ~275 FTEs based in the Forlì

Procurement
Supply Chain
Property
Security
Finance
Legal
HR
Tax

CRMICTCommunication

MarketingBusiness Development

- Administration

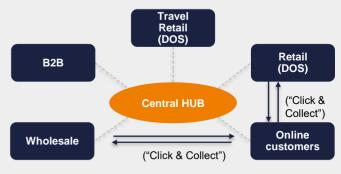
- · A lean organisational structure...
- managing and coordinating over 4,100
 FTEs in the store network



A centralised logistics HUB,

supported by a secondary platform serving Sicily and Calabria only

- 104,000 sqm of total surface area, newly opened on 12 October 2018
- Located in Piacenza, one of the main Italian logistics hubs, within 600 km from 90% of Unieuro's DOS
 - Serving all channels



...Centralised & Scalable



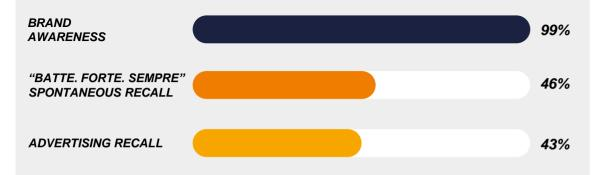
A Strong and Universally Recognized Brand





One of the strongest brands in the retail sector

- · Successful rebranding in 2014 following UniEuro acquisition
- One of the most recognisable brand in the Italian landscape, empowered by a unique and memorable claim ("Batte. Forte. Sempre"), able to create a lasting value in the customer's mind



An innovative, integrated & distinctive marketing ecosystem

- Offline, Online, In-Store marketing activities together with Customer Insight efforts to support omnichannel strategic approach
- Digital and traditional marketing as a unique and future-facing framework, covering all the core offline and online disciplines



A brand new communications strategy enabling «the bigger picture», where customer communications and interactions are aligned across multiple channels



Multichannel, integrated, massive marketing campaign for the 2018 Black Friday

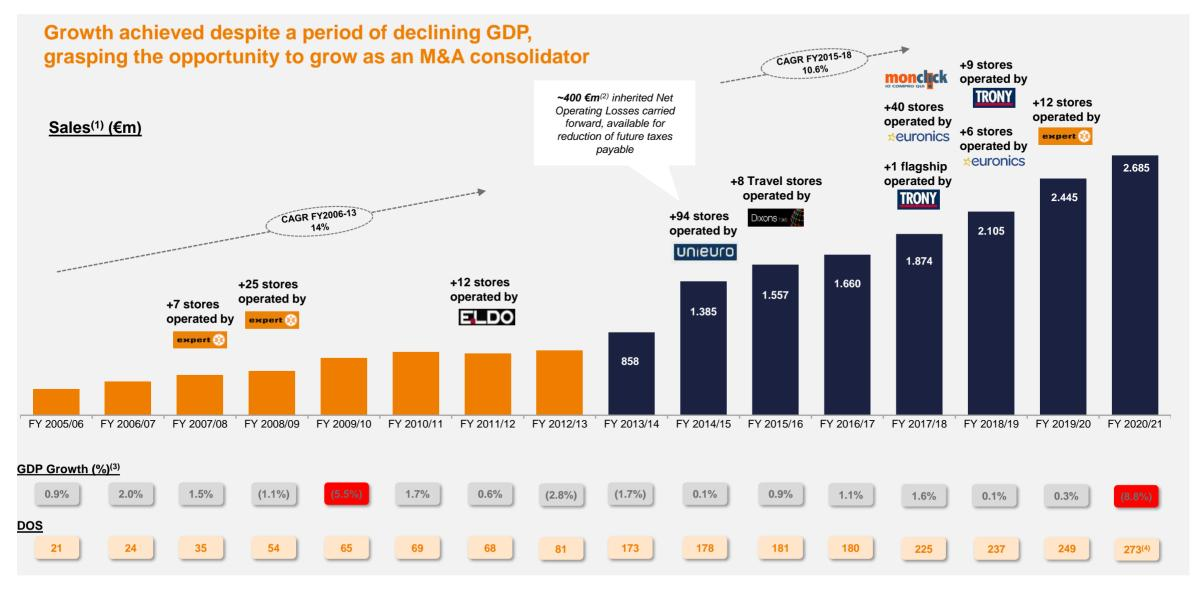
Innovative TV format in partnership with Samsung and RTI/Mediaset





15 years of consistent long-term growth...









NEXT CORPORATE AND IR EVENTS

y unieuro

IR CONTACTS

Andrea Moretti Investor Relations Director

+39 335 5301205

amoretti@unieuro.com investor.relations@unieuro.com

Unieuro S.p.A.

Via Schiaparelli, 31 47122 – Forlì (FC) – Italy

unieurospa.com

FY 2020/21 Results 6 May 2021

Italian Investment Conference by Kepler Cheuvreux 19,20,21 May 2021

Annual Shareholders' Meeting 15 June 2021

Potential Ex-Dividend Date 21 June 2021