

Full Year 2021 Financial Results





#### **Disclaimer**

This document has been prepared by Landi Renzo S.p.A for use during meetings with investors and financial analysts and is solely for information purposes. The information set out herein has not been verified by an independent audit company. Neither the Company nor any of its subsidiaries, affiliates, branches, representative offices (the "Group"), as well as any of their directors, officers, employees, advisers or agents (the "Group Representatives") accepts any responsibility for/or makes any representation or warranty, express or implied, as to the accuracy, timeliness or completeness of the information set out herein or any other related information regarding the Group, whether written, oral or in visual or electronic form, transmitted or made available. This presentation contains forward looking statements regarding future events and future results of Landi Renzo S.p.A. (the "Company") that are based on the current expectations, estimates, forecasts and projections about the industries in which the Company operates, and on the beliefs and assumptions of the management of the Company. In particular, among other statements, certain statements with regard to management objectives, trends in results of operations, margins, costs, return on equity, risk management, competition, changes in business strategy and the acquisition and disposition of assets are forward looking in nature. Words such as 'expects', 'anticipates', 'scenario', 'outlook', 'targets', 'goals', 'projects', 'intends', 'plans', 'believes', 'seeks', 'estimates', as well as any variation of such words and similar expressions, are intended to identify such forward looking statements. Those forward looking statements are only assumptions and are subject to risks, uncertainties and assumptions that a re difficult to predict because they relate to events and depend upon circumstances that will occur in the future. Any forward-looking statements made by or on behalf of the Company speak only as of the date they are made. Except as required by applicable laws and regulations, the Company assumes no obligation to provide updates of any of the aforesaid forward looking statements. Under no circumstances shall the Group and/or any of the Group Representatives be held liable (for negligence or otherwise) for any loss or damage howsoever arising from any use of this document or its contents or otherwise in connection with the document or the aforesaid forward-looking statements. This document does not constitute an offer to sell or a solicitation to buy or subscribe to Company shares and neither this entire document or a portion of it may constitute a recommendation to effect any transaction or to conclude any legal act of any kind whatsoever. This document may not be reproduced or distributed, in whole or in part, by any person other than the Company. By viewing and/or accepting a copy of this document, you agree to be bound by the foregoing limitations

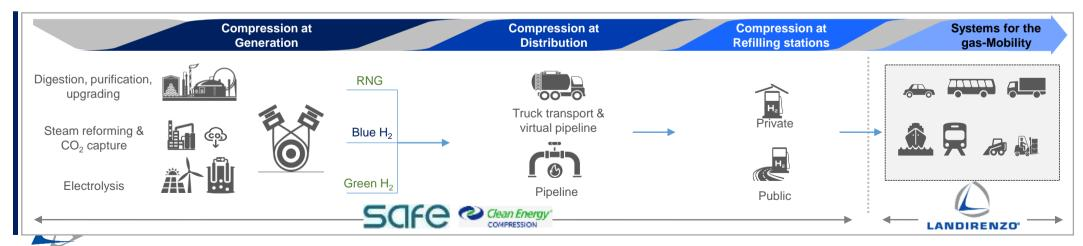


## Landi Renzo Board of Directors approved a new strategic plan that sets the path for being a leading player along the full RNG<sup>(1)</sup> and H<sub>2</sub> value chain, from infrastructure to mobility



Landi Renzo Strategic Mission

- Landi Renzo Group wants to play a significant role in the Energy transition as strategic specialist in the biomethane and hydrogen segments, with a complete offering along the entire value chain:
  - Clean Tech Solutions: compression solutions for natural/renewable gas and hydrogen along the entire pipeline, from post generation to grid injection, from gas transportation to distribution
  - Green transportation: complete range of products for the hydrogen & gas mobility, both for passenger cars and Mid&Heavy duty where the Group aims to be leader in H<sub>2</sub> high pressure components
- Thanks to the strengthened capital base, Landi Renzo Group is also willing to act as an aggregator of companies that stand out for their advanced technology and excellent market positioning in the field of RNG and H<sub>2</sub>





## The Board has approved a Capital Increase, backed by current Shareholder and a new Strategic Investor



# New strategic partner

- Landi Renzo's main shareholders (Girefin and Gireimm as holding of the Landi Family) (the "Main Shareholders") signed
  a non binding term sheet with Itaca Equity Holding ("Itaca"), laying the foundation for a minority investment of Itaca in
  Landi Renzo, through a NewCo to be set up with the Main Shareholders whereby the Main Shareholders will maintain the
  control of NewCo
- Itaca of which Tamburi Investment Partners ("TIP") is the main shareholder is a long term investor specialized in Italian mid-cap with leading Italian family offices as investors together with TIP
- Itaca's equity minority investment in Landi Renzo as institutional investor in the mid-to-long term is meant to support the
  expansion of Landi Renzo Group in the compression as well as in the automotive business segments, as per the
  newly approved Strategic Plan

# Capital Increase structure

- The Board of Directors of Landi Renzo has approved to propose to the Landi Renzo's next shareholders general meeting a right issue up to 60M€ pursuant to art 2443 Italian Civil Code
- · Structure of the capital increase
  - o The amount of the right issue will be up to 60M€ and guaranteed up to 50M€ by NewCo
  - Under the right issue, the new ordinary share with the same rights of the current ones, will be offered to the current shareholders who could subscribe the new ordinary shares either in cash and by voluntary compensation with credit due from the Company to shareholders pursuant to art. 1252 of the Italian Civil Code
  - Subscription price of Landi Renzo's new ordinary share will be the lower between 0,6€ per share and the price emerging applying a TERP (Theoretical Ex-Right Price) of 15% on the average weighted share price in the five days previous to the definition of the price



## Landi Renzo strongly reinforced its positioning in high potential business segments through the consolidation of SAFE&CEC and the acquisition of Metatron and Idro Meccanica



Green Transportation



- In August 2021 Landi Renzo announced the acquisition of Metatron, a leading T1 supplier of Hydrogen, CNG/LNG and H<sub>2</sub> components, with a strong focus on the Mid & Heavy Duty market
- Metatron has a market share of about 50% in M&HD segment for pressure regulators, with a client portfolio that includes the major HD OEM producers worldwide
- The acquisition strongly accelerates go-to-market in the fast growing segment for alternative fuels, with also significant synergies both in terms of cost and capex

Reinforce technology leadership in pressure regulator production and accelerate go to market, covering all alternative fuels in the M&HD segment

Clean Tech Solutions



- In April 2021 Landi Renzo agreed with Clean Energy Fuel for the consolidation of SAFE&CEC, further strengthening its presence in the infrastructure business
- Beginning of 2022 SAFE&CEC has completed the acquisition of Idro Meccanica, a leading company in the hydrogen compressor segment. The company designs and manufactures a full range of products and applications for managing hydrogen compression up to 700 bar, that are used by main operators in hydrogen post generation and distribution
- Idro Meccanica has already more than 150 hydrogen compressors running worldwide, and represents a market reference in its segment

Playing a leading role in the expansion of Hydrogen Infrastructure from compression post generation to industrial segment and H<sub>2</sub> filling stations



### Landi Renzo Group's pro-forma revenues approaching 300M€, with SAFE&CEC representing more than 30% of total revenues



#### Group revenues of ~300M€ driven by the growth of both mobility as well as SAFE&CEC, with Clean Tech Solutions business representing more than 30% of total revenues

- In the Green Transportation business impressive growth of the Indian JV, with further expected growth in the years to come
- Clean Tech Solutions growth driven by increasing sales of RNG and continuous growth of CNG solutions
- Starting revenues from Hydrogen applications, mainly for Mid&Heavy Duty
- Expected large investments on RNG and Hydrogen along the full value chain, with significant benefit for the Group

	Green Transportation		Clean Tech Solutions		
	Landi plus Metatron	KLR	SAFE&CEC	<u>Landi Renzo</u> <u>Group</u>	
Revenues	185,9 <b>M</b> €	19,6M€	92,3M€	297,8M€	
Adj. EBITDA	10,4M€	3,6M€	8,3 <b>M</b> €	22,3M€	
NFP (1)	91,1 <b>M</b> €	1,2M€	4,0M€	96,3M€	
Investments	8,2 <b>M</b> €	1,5M€	1,7 <b>M€</b>	11,4M€	

Full year pro-forma figures



### In 2021 Landi Renzo Group's consolidation perimeter was extended to include SAFE&CEC and Metatron



	Green Transportation <sup>(1)</sup>	Clean Tech Solutions <sup>(2)</sup>	LRG			
M€; %	2021 FY	May-Dec 2021	2021 FY	2020 FY	delta	delta %
Revenues	172,9	69,1	242,0	142,5	+99,,5	+69,9%
Adj. EBITDA	7,2	7,4	14,6	8,0	+6,6	+82,3%
% on rev.	4,2%	10,7%	6,0%	5,6%		
EBITDA	5,5	7,1	12,6	6,7	+6,0	+89,6%
% on rev.	3,2%	10,2%	5,2%	4,7%		
EBIT	-8,3	5,4	-2,9	-5,5	+2,6	n.a.
% on rev.	-4,8%	7,8%	-1,2%	-3,9%		
EBT			1,8	-11,4	+13,2	n.a.
% on rev.			0,7%	-8,0%		
Net Result			0,5	-7,8	+8,3	n.a.

#### **Highlights**

- SAFE&CEC (as of 1<sup>st</sup> May) and Metatron (as of 1<sup>st</sup> August) are included in LRG's consolidated financial statements
- Adj. EBITDA up 82,3% to 14,6M€, with a significant contribution from SAFE&CEC consolidation (7,4M€)
- Net Result positively impacted by a consolidation profit connected to the fair value evaluation of SAFE&CEC and calculated as a comparison between the new "fair value" and "equity" method (8,8M€)



## KLR growth both in terms of turnover and EBITDA, driven by strong market positioning and the rapid development of the CNG market in India



	<b>M</b> €;%	2021 FY	2020 FY	delta	delta %
	Revenues	19,6	9,3	+10,3	+110,1%
	Adj. EBITDA	3,6	0,5	+3,1	n.a.
	% on rev.	18,2%	5,5%		
KLR <sup>(1)</sup>	EBIT	3,3	0,4	+2,9	n.a.
	% on rev.	17,1%	4,0%		
	NWC	3,5	1,8	+1,7	
	Сарех	1,5	0,0	+1,5	
	NFP	1,2	1,0	+0,2	

The Indian Landi Renzo JV (KLR) is consolidated with the equity method

#### **Highlights**

- The Indian market is strongly growing, thanks to government plans to support the CNG development, targeting to increase the share of Natural Gas as energy source from 6,2% to 15% mix by 2030, reaching 98% of the population with the distribution network
- The strong growth of KLR turnover is driven by the tight relationship with the leading producer of CNG-powered vehicles in India and a share higher than 60% on different components
- EBITDA level in line with best practice
- Expected strong volume growth in 2022 and coming years
- The Group is working on the full consolidation of KLR



(1) Full year 2021 pro-forma results

## SAFE&CEC confirms its continuous growth, with better profitability and positive cash generation



Clean Tech Solutions
-------------------------

M€ ; %	2021 FY <sup>(1)</sup>	2020 FY <sup>(1)</sup>	delta	delta %
Revenues	92,3	79,5	+12,9	+16,2%
Adj. EBITDA	8,3	5,1	+3,3	+64,0%
% on rev.	9,0%	6,4%		
EBIT	4,6	2,2	+2,4	+109,0%
% on rev.	5,0%	2,8%		
NWC	9,6	12,4	-2,8	
Capex	1,7	1,1	+0,6	
NFP (2)	4,0	9,8	-5,8	

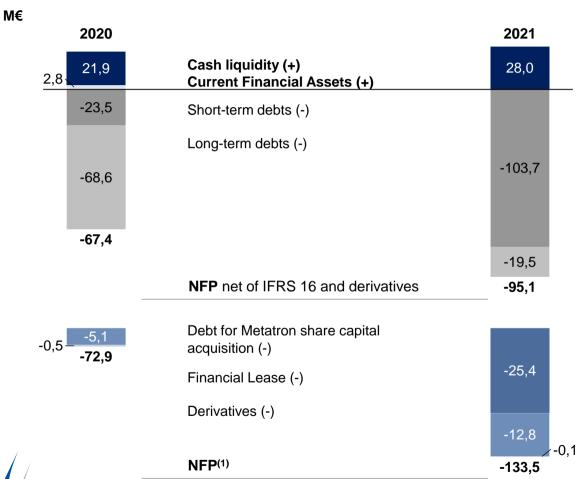
#### **Highlights**

- Revenue increased 16,2% YoY, driven by:
  - a continuous development of the gas infrastructures, with a growing presence in North America, Europe and MEA
  - increase of RNG applications both in Europe and in the United States, where the Group has increased its market share, being supplier of leading players
- Adj. EBITDA outperforms the growth of revenues thanks to value added recognition by customers as well as a tighter control on operating costs
- NFP significantly improved thanks to Working Capital optimization
- In December 2021 the Company issued a 7M€ bond to finance the acquisition of Idro Meccanica, which will be fully consolidated from Q1 2022



## Net debt has grown mainly due to the financing of Metatron's acquisition and to the new consolidated perimeter





#### **Highlights**

- Net debt includes also the effect of Metatron and SAFE&CEC
- NFP is impacted by:
  - Long-term debt reclassified as of December 2021 as short-term because of IFRS applicable rules. In February 2022 the Group has received the waiver from banks, so that in Q1 2022 an important portion of short term-debt will be classified as long-term
  - Financial lease increase due to the consolidation of SAFE&CEC and Metatron
  - The debt for the acquisition of Metatron (25,4M€) is related to the payment to be done end of 2021







### Green Transportation

- Current oil cost supports After Market global demand increase, with increasing book order
- · OEM still affected by shortages, on all segments
- Increasing opportunities on Hydrogen, with different RFQs ongoing globally for different applications, from LCV to truck, from H<sub>2</sub> ICE to FCEV
- The Indian market continues growing, both with current OEM customers, and with new important negotiations on Mid&Heavy Duty

#### SAFE&CEC (Clean Tech Solutions)

- Current portfolio, book order and advanced negotiations are double digit higher than in 2021 (more than 80M€), projecting a further increase of revenues in the year, with increasing demand for RNG solutions from all over the world
- · Idro Meccanica book order on hydrogen is also growing with increasing demand
- The Group is investing in new compressor solutions along the full value chain (from oil free compressor to compressors up to 1MW to CO <sub>2</sub>compression)

#### **Supply Chain**

- Very strong efforts to reduce the impact from components shortage, especially for electronics
- Different actions with Group coordination put in place



# Landi Renzo S.p.A. Headquarter

Via Nobel 2 - 42025 Corte Tegge Cavriago (RE), Italy

<u>www.landirenzogroup.com</u> <u>www.landirenzo.com</u>







### **Landi Renzo - Company profile**

#### **BOARD OF DIRECTORS**

Stefano Landi - Chairman

Giovannina Domenichini – Honorary Chairman

Cristiano Musi - CEO

Angelo Iori - Director

Silvia Landi - Director

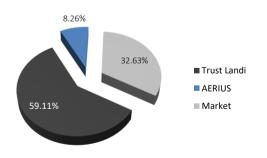
Dario Melpignano – Independent Director

Sara Fornasiero - Independent Director

Vincenzo Russi – Independent Director

Paolo Ferrero - Director

#### **SHAREHOLDING**



#### **TOP MANAGERS**



#### SHARE INFORMATION

Euronext STAR Milan segment of Borsa Italiana

N. of shares outstanding: 112.500.000

Price as of 14/03/2022: €0.792

#### **INVESTOR RELATIONS**

**Investor Relations Contacts:** 

Paolo Cilloni

Tel: +39 0522 9433 E-mail: ir@landi.it

www.landirenzogroup.com



### **CONSOLIDATED P&L**

(thousands of Euro)		
CONSOLIDATED INCOME STATEMENT	31/12/2021	31/12/2020
Revenues from sales and services	241,994	142,455
Other revenues and income	2,610	313
Cost of raw materials, consumables and goods and change in inventories	-150,272	-84,212
Costs for services and use of third-party assets	-43,075	-27,844
Personnel costs	-34,920	-22,398
Allocations, write downs and other operating expenses	-3,722	-1,662
Gross Operating Profit	12,615	6,652
Amortization, depreciation and impairment	-15,556	-12,193
Net Operating Profit	-2,941	-5,541
Financial income	217	298
Financial expenses	-4,344	-3,310
Exchange gains (losses)	-362	-2,827
Income (expenses) from equity investments	8,581	0
Income (expenses) from joint venture measured using the equity method	620	-11
Profit (Loss) before tax	1,771	-11,391
Taxes	-1,226	3,541
Net profit (loss) for the Group and minority interests, including:	545	-7,850
Minority interests	1,522	-188
Net profit (loss) for the Group	-977	-7,662
Basic earnings (loss) per share (calculated on 112,500,000 shares)	-0.0087	-0.0681
Diluted earnings (loss) per share	-0.0087	-0.0681





### **CONSOLIDATED BALANCE SHEET**

31/12/2021 31/12/2020
y and other equipment 14,977 13,212
12,222 9,506
75,341 30,094
te useful lives 16,711 10,860
11,991 4,975
sing the equity method 2,028 22,509
ets 882 921
2,556 2,850
13,484 12,201
150,192 107,128
66,048 39,353
68,896 42,009
15,653 0
ssets 14,443 6,712
0 2,801
28,039 21,914
193,079 112,789
343,271 219,917
343,271





### **CONSOLIDATED BALANCE SHEET**

TOTAL SHAREHOLDERS' EQUITY AND LIABILITIES	343,271	219,917
	2-12,001	33,300
Total current liabilities	242,891	86,935
Other current liabilities	49,941	5,035
Tax liabilities	3,758	2,677
Trade payables	82,886	53,509
Current liabilities for right-of-use	2,624	2,228
Other current financial liabilities	274	378
Current liabilities  Bank financing and short-term loans	103,408	23,108
		,,,,,,
Total non-current liabilities	39,754	76,668
Liabilities for derivative financial instruments	99	458
Deferred tax liabilities	1,452	297
Defined benefit plans for employees	3,977	1,556
Provisions for risks and charges	4,535	2,897
Non-current liabilities for right-of-use	10,197	2,871
Other non-current financial liabilities	9,320	408
Non-current bank loans	10,174	68,181
Non-current liabilities		
TOTAL SHAREHOLDERS' EQUITY	60,626	56,314
Minority interests	5,738	-473
Total Shareholders' Equity of the Group	54,888	56,787
Profit (loss) for the period	-977	-7,662
Other reserves	44,615	53,199
Share capital	11,250	11,250
Shareholders' Equity		
SHAREHOLDERS' EQUITY AND LIABILITIES	31/12/2021	31/12/2020
(thousands of Euro)		

