

Integrated Solutions Provider

2021 Results Presentation





- 1. Key Market trends & Corporate strategy
- 2. 2021 Business highlights & Results
- 3. Outlook
- 4. ANNEX



Key Market trends & Corporate strategy

1.



PURPOSE

Consolidate the position as a **solution provider** in the reference markets driven by the trends of **energy transition**, **digitalization**, **and sustainability**.

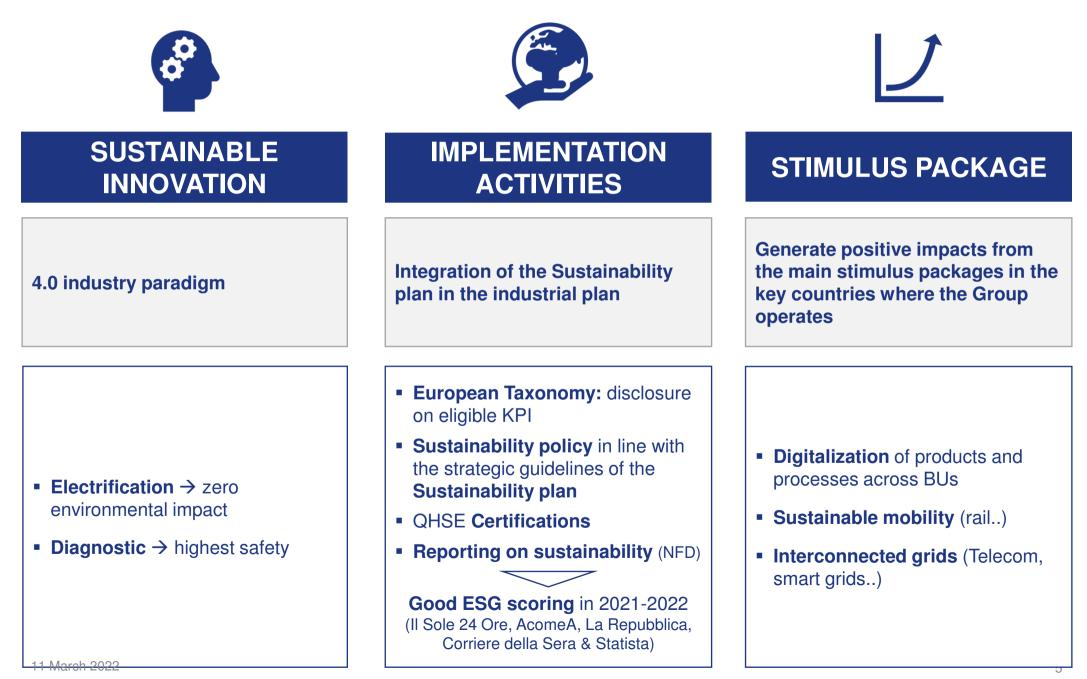
Vision	Mission	Value proposition	Strategy
To be a technological partner in a changing world	To operate in the market of infrastructure for the transport of energy, data and material (oil and derivatives, gas, water).	To supply added-value integrated solutions for our customers	 Innovation Integration Internationalization



ENERGY AND DATA TRANSPORT

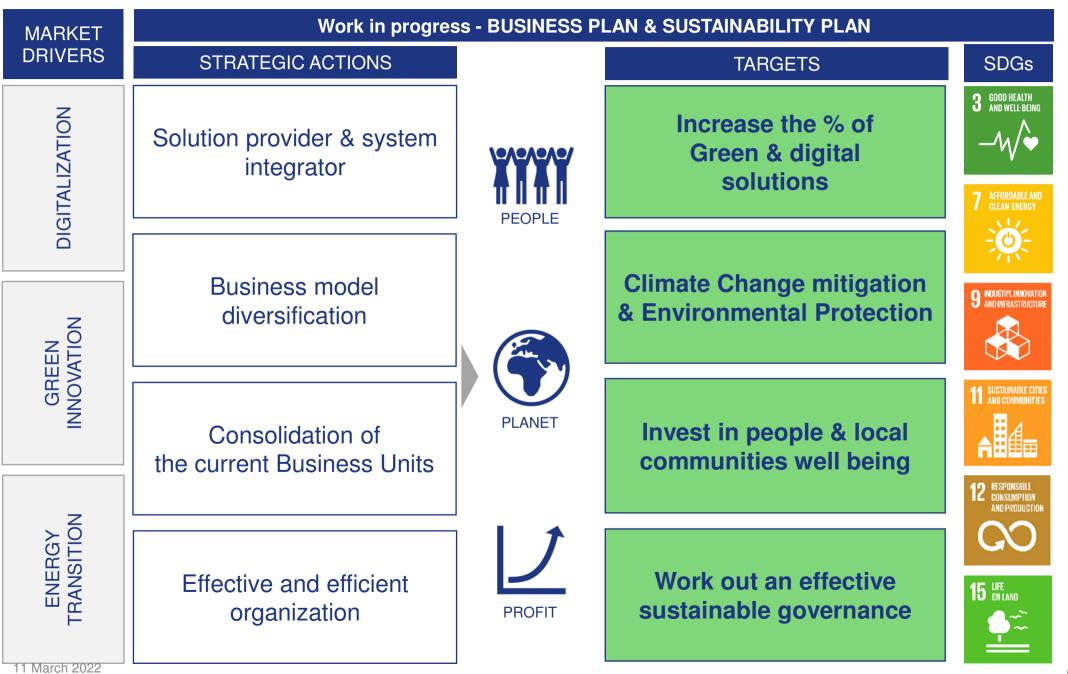
Strategic ESG growth path





Sustainability as key strategic driver





6

European Taxonomy Regulation 2020/852

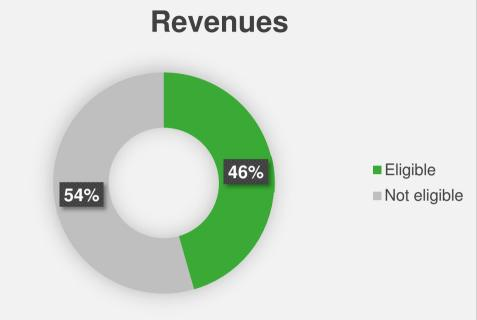


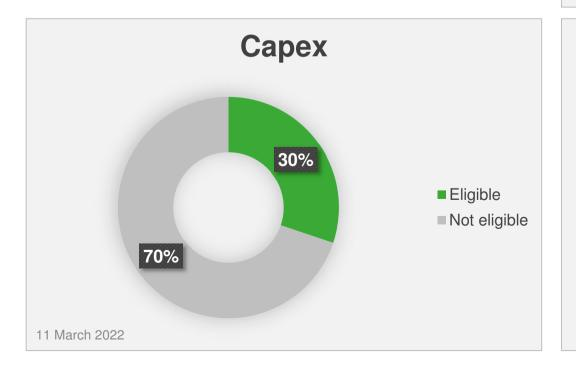
ANNEX I – Climate mitigation

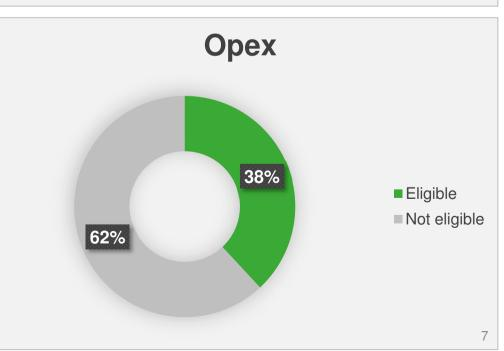
3.Manufacturing

- 3.1 Manufacture of renewable energy technologies
- 3.3 Manufacture of low carbon technologies for transport
- 3.6 Manufacture of other low carbon technologies

2021 is the first year of application of the European Taxonomy. For this reason, the below findings are based on currently available information, which may be subject to future revisions also based on the evolution of the legislation.







Sustainability as key strategic driver



PRIORITY TOPICS	TASKS (in progress or delivered)
Ethic and sustainable governance	 Gap analysis on the TCDF (Task Force on Climate-related Financial Disclosures) recommendations Strengthen of the sustainability team in order to properly face the increasing opportunities
Green & digital solutions	 Sizing the businesses that are associated with environmentally sustainable economic activities in compliance with the European Taxonomy Regulation. Disclosure of the proportion of turnover, capital expenditures (capex) and operational expenditures (opex) that are eligible for the Taxonomy. Priority to green innovation and actions to meet the Technical screening criteria of the EU Taxonomy Regulation
Climate Change and environmental protection	 Sharing the ESG commitment with major suppliers Actions to correctly manage the use of resources, promoting the reduction of direct and indirect environmental impacts
Development of local communities and areas, enhancement and protection of people	 Several initiatives in the field of the WHP Project (Workplace Health Promotion) Charity initiatives for local communities and non-profit organizations Continuous training program for the development of skills and competences and professional growth of employees

Trencher – Key Facts 2021



BUSINESS KEY FACTS

 Sustainability: new solutions and systems have been developed to make digging and laying more respectful
 Communities: Tesmec is committed to work with local communities

to improve the digitalisation and connectivity level



First TRT for GreenPose handed to OTE Engineering. The machine was immediately put to work with satisfying results



Gandino digitalization project brought Tesmec technology to the local community, showcasing the ultimate developments for mapping and fiber



New Marais MTR430 saw the light and immediately was put at work in France. It represents a step forward in Marais range development



Mining applications are in continuous improvement. A range of new materials like pozzolan are now being mined with Surface Miners

Energy Stringing – Key Facts 2021



BUSINESS KEY FACTS

- Key Markets: Australia & US
- Closing of important R&D projects
- Good prospects for 2022



Push on Australian Markets related to big interconnections projects. Important order acquisition at the end of the Q4



First signs of recovery on US market, good results on second half 2021



Closing of several custom projects for Italian and US markets (puller tensioner PT4800, puller PL1950)



Important order acquisition for 2022 with a significant backlog

Energy Automation – Key Facts 2021

•



BUSINESS KEY FACTS

Completion of strategic R&D projects Acceleration in the Substation Automation business Significant renewal and expansion of business network



Back to live exhibition (Enlit 2021 - Milan) to share our latest technologies and consolidate brand identity



Positive market results in Transmission and Distribution segments despite of critical supply chain



Business focus on cyber-security and sustainability (new Carbon Footprint products certified)



Strategic acceleration in the Substation Automation segment

Rail - Key Facts 2021



BUSINESS KEY FACTS

- Tesmec grows on the international railway market: Czeck Republic and Israel
- Strategic event to present innovative technologies
- Added value technologies development: from Railway to Civil &
- Underground diagnostic inspection



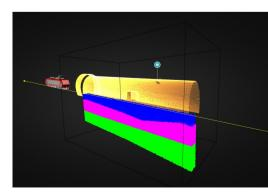
International Growth

Strategic importance for the Group in the catenary stringing field in Countries that give priority to quality and innovative technologies.

- Tesmec **enters** the railway business in **Israel**, a market with interesting growth opportunities.
- Consolidation of Tesmec position in the Czeck Rep.



Reality rooted in a territory rich in excellence & skills Highlight the strong link between the Group, the local community, universities and local institutions, supporting the railway sector: DIGITAL INNOVABILITY.



New vision inspection systems (drones, radar)

Tesmec R&D future projects through its **innovative pole** and **R&D center:**

 New vision inspection systems starting from railway to other infrastructure diagnostic applications.



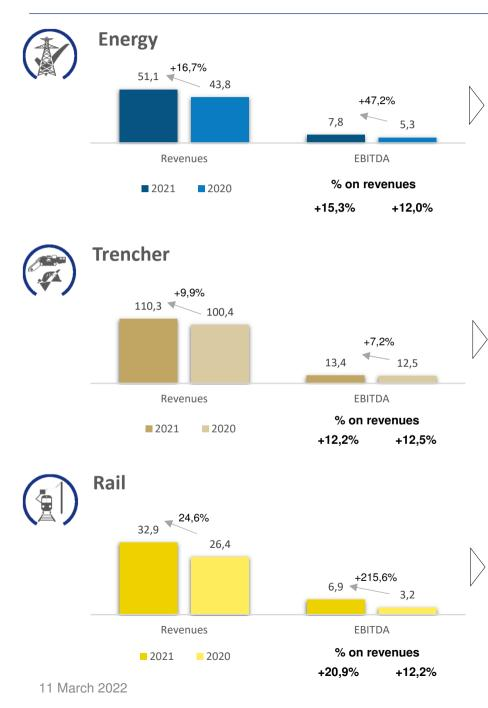
2021 Business highlights & Results



GROUP (€ mln)	2021	2020	Delta vs.20	(1
REVENUES (1)	194,3	170,6	13,9%	(2
EBITDA (2) (3)	28,1	21,0	34,1%	1
% on Revenues	14,5%	12,3%		
EBIT (4)	5,7	(0,9)]
% on Revenues	2,9%	-0,5%		(3
Differences in Exchange (5)	3,2	(3,6)]
% on Revenues	1,7%	-2,1%		
PROFIT (LOSS) BEFORE TAX	2,7	(9,0)]
% on Revenues	1,4%	-5,3%		
NET INCOME/(LOSS)	1,2	(6,8)]
% on Revenues	0,6%	-4,0%		
GROUP (€ mln)	2021	2020	Delta vs.20	(4 (5
NFP ante IFRS 16	96,5	82,3	-17,2%	1
NFP post IFRS 16	121,0	104,4	-15,9%] (6

- **1) Revenues: increase respect the 2020** although impacted by the supply chain and logistic criticalities
 - **EBITDA: positive impact** by the Energy and Railways business to compensate the negative performance of USA & AUS markets in TRS business
- (3) EBITDA: improve thanks to the recurring activities with high margin and impacted by the utilities and raw materials cost increase, reversed on the price lists of products and services, but not already reversed on the medium-long term contract with the public administration, for which the negotiations are still ongoing.
- 4) **Impacted** by 4service's fleet depreciation
- (5) The exchange differences are positive (USD & related currencies), compared to the closing of 2020.
 - **NFP: impacted by the NWC variation, increased** in order to face the tensions in the supplying and shipment/freight activities and to face the continuing inflation.

2021 Closing – Business Breakdown (€ mln)



> **Rebound** compared to 2020 lead by the **Energy industry trend**

> EBITDA: impacted by Energy Automation performance and the improvement of the Stringing segment after years of product range transition, although consider the increase in cost of material and utilities.

TESMEC

> The confirmed order backlog was Euro 98,9 million of which Euro 80,7 million from the Energy Automation

> Back to the sales but slowdown of the USA market and delay in the deliveries to due the supply chain worldwide critical situation (freight cost, lead time & price variation of the raw materials). Growth recorded in the renewable energies & telecom sector, with an increase in the share of sustainable and recurring turnover.

> EBITDA impacted by the Australian performance and the gap in the sales of the USA market

> The confirmed order backlog was Euro 75,4 million

> Less impacted by the lock down in the 2020. The revenues are related to the medium-long term contracts with an increase due to a better products mix related to the diagnostic and energy transaction system

> EBITDA: increased respect the 2020 due to the better mix of products

> The confirmed order backlog was Euro 109,9 million, delays in the award of new contracts.
¹⁵

BACKLOG

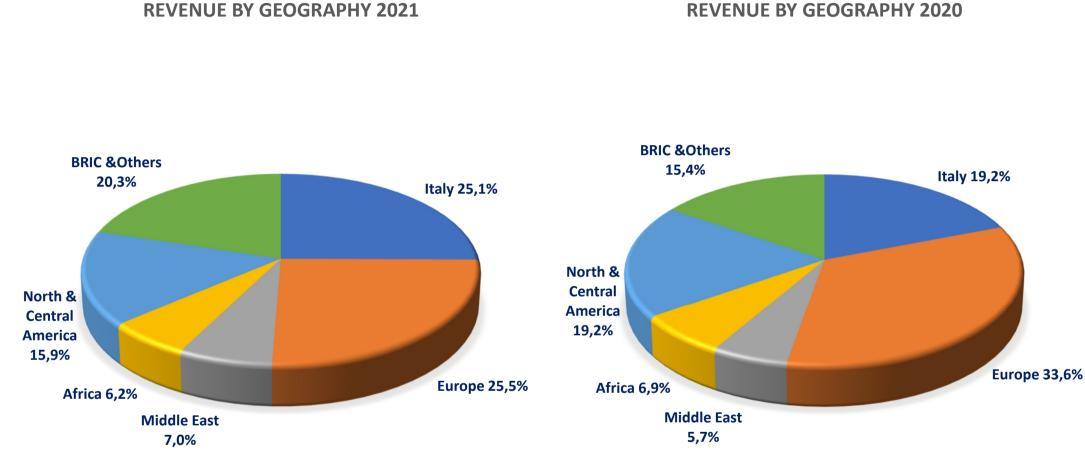




11 March 2022

2021 Revenues: sales spread over different geographical area

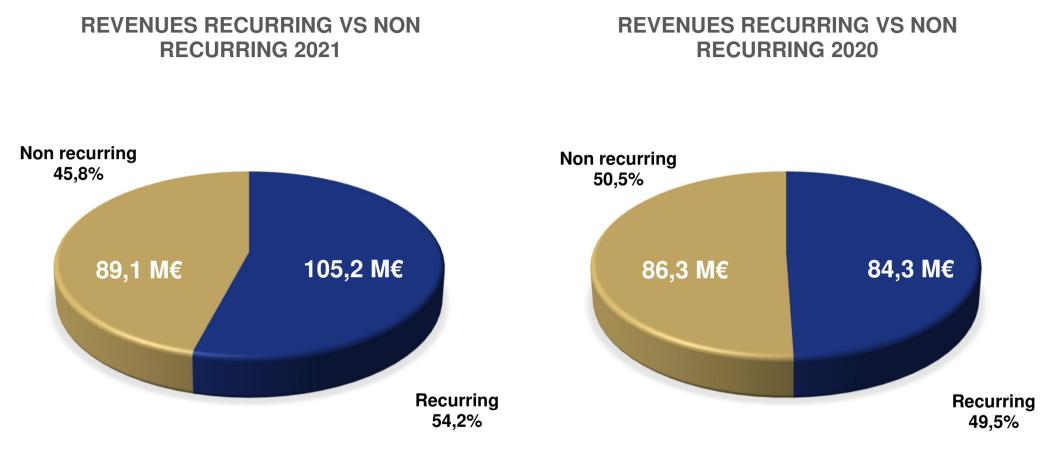




ITALY: railway & energy automation impact
 USA&EU: trencher and railway impact

BRICS: trencher and stringing impact





Recurring: Rental, Projects, Spare Parts, Services (maintenance, revamping & refurbishing, consulting & training), long term backlog (Automation & Rail)

Non recurring: Sales of goods

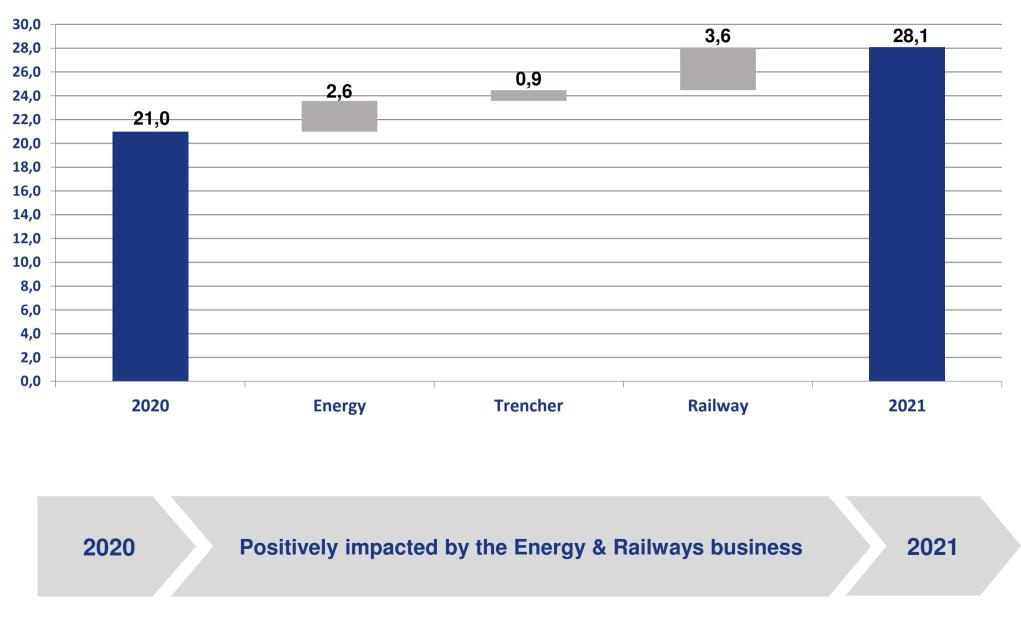
Confirmed recurring & back to sales after the impact of the covid-19 in the 2020

11 March 2022

2021 EBITDA



€ mln



2021 Financial Results



Financial Information (€ mln)	2021	2020
Net Working Capital	77,8	64,3
Non Current assets	79,6	76,7
Right of use - IFRS 16/IAS 17	23,4	22,8
Other Long Term assets/liabilities	12,9	10,0
Net Invested Capital	193,7	173,8
Net Financial Indebtness	96,6	82,3
Net Financial Indebtness Lease liability - IFRS 16/IAS 17	96,6 24,5	82,3 22,1
	,	

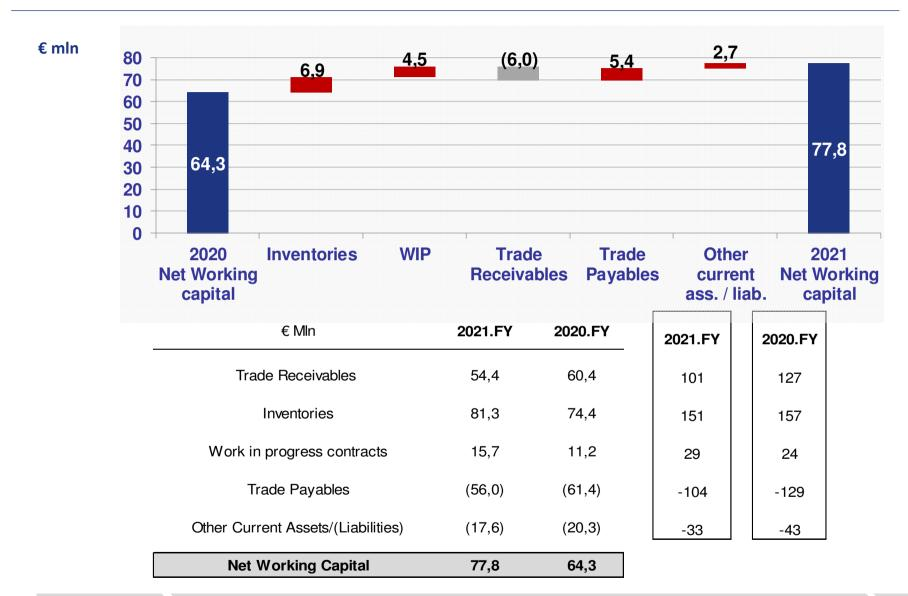


Increase of the NWC due to stock

2021

2021 Working Capital evolution





Increase of NWC due to the supplying and logistic tensions, to support the sales of the next year



2020

€ 64,3 mln

2021 Net Financial Position Evolution



Net Financial Position 130,0 28,0 3,7 25,0 24,5 121,0 120,0 110,0 104,4 22,1 100,0 96,5 13,5 90,0 82,3 80,0 70,0 60,0 2020 IFRS 16 IFRS 16 Net debt NWC Change of OFCF Net debt 2021 Capex 2020 Cons. 2021

€ mln

2020

Impacted by the increase of NWC, mitigated by operating cash generation. Capex impacted by the implementation of the new ERP. Change of consolidation include the acquisition of 49% of Saudi Tesmec

2021

2021 Net Financial Position Evolution



NET FINANCIAL POSITION



NFP ante IFRS 16 📕 IFRS 16 📕 4service NFP impact

From 1st January 2019, the new IFRS 16 has been introduced, the impact in term of NFP is around 24,5 M€, otherwise the NFP would have been around 96,5. Since April 2020 the NFP included the financial debt from the acquisition of 4service around 8,6 M€ (of which 8,1 M€ related to the IFRS 16) at 31 December 2021.



3.

Outlook



WORLD RAILWAY market

CAGR 2.3% (2020-2025)

KEY POINTS

- Strategic positioning in key and growing sectors: telecommunication, smart grids, renewable energy, mining, railway
- Expected positive outlook driven by "Green Deal" on key markets such as US, Western Europe & Australia

TELECOM market CAGR **5%** (2020-2025)

SMART GRID market

CAGR 11.8% (2020-2025)

RENEWABLE ENERGY market CAGR 6.1% (2018-2025)

Source: IEA (International Energy Agency), WEO (World Economic Outlook), 2019 Allied Market Research, World Rail Market Study 2020-2025 11 March 2022

Outlook



	MACRO ECONOMIC SCENARIO		MAIN ACTIONS to support the growth
•	 Inflation speed up Increase of raw materials & commodities costs and freight & logistic costs Increase in utilities 		Reverse the inflation on selling price of products and services, negotiating the review of the medium-long contracts with public administration and with cost efficiencies
•	Shortage of materials, longer delivery time	•	Rationalization and better cost/revenues ratio
	Momentum of uncertain, mainly related to the situation in Russia-Ukraine but partially compensate by the booming of specific geographic areas	-	Cover the criticalities regarding the exchange rate Face the conjunctural situation in Russia-Ukraine, focalizing on other country with high incoming opportunities (i.e.: Middles East, U.S.A.)
	 Positive impact of recovery plans on reference markets of the Group: ITALY: strong push to business thanks to incentives, especially in Southern Italy EUROPE: important stimulus packages to boost the recovery USA: focus on Clean Energy and big high speed railway projects 		Focus on strategic sectors driven by the energy transition trend Green innovation and process digitalization
	Strong impact of sustainable projects and climate change issue in the development plans worldwide		

Trencher – Outlook 2022: Business Guidelines



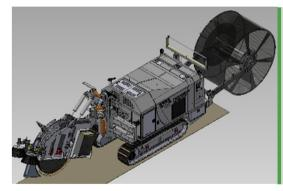
OUTLOOK 2022

Detection and mapping revolution

- New models and solutions for fiber, cables and mining
- Electrification of urban digging solutions



Drone, mobile warehouse, digital platforms for project management and radars are developing a new market for the group



New Multicut 400 is going to hit the market by H1 2022. European fiber and cable laying markets are the main target for this new solution



Direct Drive digging solution has undergone tests and is likely going to represent a powerful alternative to enter soft and elastic soils mining



Electrification path is being undertook. A first prototype will be engineered to make urban works emissionless

Energy Stringing – Outlook 2022: Business Guidelines



OUTLOOK 2022

- Important re-lining & cable laying projects
- R&D focus on new methodologies & green solutions
- Supply Chain impact



Focus on re-lining & transmission projects in Middle East with important orders acquisition on Q1



Push on German corridors with special solutions dedicated to underground transmission lines



Development of a special light solution for reconductoring projects, enlargement of the zero emissions machines range for distribution.



Supply Chain disruption with a critical impact on delivery & warehouse management (push on standard solutions)

Energy Automation – Outlook 2022: Business Guidelines



OUTLOOK 2022

Consolidation of existing market

- Focus on market expansion with new business models
- New organization of service & after-sales activities



Completion of product portfolio and promotion of innovative solutions to develop new market channels



Consolidation of existing market with accurate sales initiatives and partecipation to new and on-going tenders



Reinforcement of service activities to support business growth and generate new revenue streams



Growth strategy in the Substation Automation market to increase a business's market share

Rail - Outlook 2022: Business Guidelines



Digital and Sustainable company

Technologies for a safe, efficient and sustainable railway and civil infrastructure



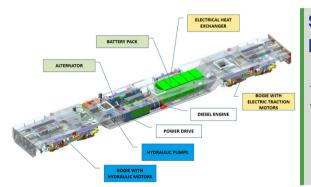
Commitment to make the railway infrastructure world even greener

R&D projects focused on electric solutions according to sustainable mobility trends: Hybrid & Full Electric, Bimodal Vehicles.



Digital technologies for the diagnostic of infrastructures


Systems, vehicles, integrated solutions for railway and civil diagnostic inspection to improve safety and ensuring reliable service.



Sustainable transmission power units

100% reduction of emissions for a greener complete value chain:

- ✓ Installation
- ✓ maintenance
- ✓ diagnostic



From Rail to Civil & Underground diagnostic Implementation of Rail R&D systems to underground applications: Mobile Workshop.

Integrated Artificial Intelligent centralized **platform** to predict maintenance needs and for optimal efficiency.



Although the conjunctural situation of global uncertainty, there aren't criticalities on the guidelines of the plan. The outlook 2022 will be shared together with the results of the first Quarter of 2022 looking the evolution of the actual situation.

	2019pf	2020 pf	2021	202	3 Confirmed
TURNOVER	199.6 M€	172.8 M€	194.3 M€	 >> Significant performance of the Energy Automation segment; Stringing segment back to historical performances >> Focus on recurring revenues (rental & services) >> Growth in each business line 	275 ~ 290 M€ cagr ₁₉₋₂₃ : 8.5%~10.0%
EBITDA	30,0 M€	22,9 M€	28,1 M€	 >> Better mix of products & systems, premium price policy, impact of new high margin activities such as rental and hi-tech solutions >> Rationalization and standardization of the products portfolio >> Broadly stable fixed costs 	53~ 58 M€ cagr ₁₉₋₂₃ : 17.0%~18.0%
NFP	130,0 M€	104,4 M€	121,0 M€	 >> Net working capital improvement and efficiency actions on inventory >> Optimization of credit management policies >> 2020-2023: Cumulated Capex in 4 years 60M€, progressive reduction to 5% of the CAPEX/Revenues 	improvement

The impact of inflation & supply chain criticalities were not included in the business plan 2020-2023









Summary 2021 Profit & Loss statement - Appendix A

11 March 2022

Profit & Loss Account (Euro mln)	2021	2020	Delta vs 2020	Delta %
Net Revenues	194,3	170,7	23,6	13,8%
Raw materials costs (-)	(78,6)	(77,4)	(1,1)	1,5%
Cost for services (-)	(37,7)	(30,2)	(7,6)	25,1%
Personnel Costs (-)	(56,0)	(48,5)	(7,5)	15,4%
Other operating revenues/costs (+/-)	(3,3)	0,2	(3,5)	-1680,6%
Non recurring revenues/costs (+/-)	-	0,0	0,0	na
Portion of gain/(losses) from equity investments evaluated using the equity method	1,4	0,5	0,9	171,1%
Capitalized R&D expenses	8,1	5,8	2,3	39,4%
Total operating costs	(166,2)	(149,6)	(16,6)	11,1%
% on Net Revenues	(85,5%)	(88%)		
EBITDA	28,1	21,1	7,1	68,1%
% on Net Revenues	14,5%	12%		
Depreciation, amortization (-)	(22,4)	(21,8)	(0,6)	2,8%
EBIT	5,7	(0,8)	6,5	-831,0%
% on Net Revenues	2,9%	0%		
Net Financial Income/Expenses (+/-)	(3,0)	(8,2)	5,2	-63,5%
Taxes (-)	(1,5)	2,2	(3,7)	-167,6%
Minorities	0,0	(0)	0,0	
Group Net Income (Loss)	1,2	(6,8)	8,0	n/a
% on Net Revenues	0,6%	-4,0%		



Summary 2021 Balance Sheet - Appendix B

Balance Sheet (€ mln)	2021	2020
Inventory	81,3	74,4
Work in progress contracts	15,7	11,2
Accounts receivable	54,4	60,4
Accounts payable (-)	(56,0)	(61,4)
Op. working capital	95,4	84,6
Other current assets (liabilities)	(17,6)	(20,3)
Net working capital	77,8	64,3
Tangible assets	47,6	49,8
Right of use - IFRS 16/IAS 17	23,4	22,8
Intangible assets	23,9	22,5
Financial assets	8,1	4,4
Fixed assets	102,9	99,5
Net long term liabilities	12,9	10,0
Net invested capital	193,7	173,8
Cash & near cash items (-)	(50,2)	(70,4)
Short term financial assets (-)	(16,8)	(13,8)
Lease liability - IFRS 16/IAS 17	24,5	22,1
Short term borrowing	59,5	85,8
Medium-long term borrowing	104,0	80,7
Net financial position	121,0	104,4
Equity	72,6	69,4
Funds	193,7	173,8



Disclaimer

The manager responsible for the preparation of the corporate accounting documents, Marco Paredi, declares, pursuant to article 154-bis, paragraph 2, of Legislative Decree No. 58/1998 ("Consolidated Law on Finance") that the information contained in this press release corresponds to the document results, books and accounting records. Note that in this press release, in addition to financial indicators required by IFRS, there are also some alternative performance indicators (e.g. EBITDA) in order to allow a better understanding of the economic and financial management. These indicators are calculated according to the usual market practice.

This press release contains some forward looking statements that reflect the current opinion of the Tesmec Group management on future events and financial and operational results of the Company and of its subsidiaries, as well as other aspects of the Group's activities and strategies. These forward looking statements are based on current expectations and assessments of the Tesmec Group regarding future events, as well as on the Group's intentions and beliefs. Considering that these forward looking statements are subject to risk and uncertainty, the actual future results may considerably differ from what is indicated in the above forward looking statements as these differences may arise from several factors, many of which lie beyond the Tesmec Group's ability to accurately check and estimate them. Amongst these - including but not limited to - there are potential changes in the regulatory framework, future developments in the market, price fluctuations and other risks. Therefore, the reader is asked to not fully rely on the content of the forecasts provided as the final results could significantly differ from those contained in these forecasts or strategic targets established within the corporate planning.

The Tesmec Group does not assume any obligation to publicly disclose updates or amendments of the forecasts included regarding events or future circumstances that occur after the date of the above-mentioned press release. The information contained in this press release is not meant to provide a thorough analysis and has not been independently verified by any third party. This press release does not constitute a recommendation for investment on the Company's financial instruments. Furthermore, this press release does not constitute a not constitute an offer of sale or an invitation to purchase financial instruments issued by the Company or by its subsidiaries.





www.tesmec.com